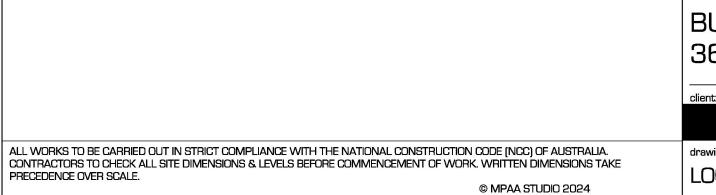







Level 1, Co Lab Degrandi Lane Warrnambool VIC 3280 Phone: (03) 5562 9443 www.mpaastudio.co ABN 53253414622

NOT FOR CONSTRUCTION



BUILDING & WORKS AT 36 GRIFFITHS STREET PORT FAIRY VIC. 3284

sheet size: designed by: project no.: LOCALITY PLAN & DEMOLITION GROUND & FIRST FLOOR PLAN 24-1425



OCT. 2024

ABBREVIATIONS

S Stainless steel sink REF Refrigerator WC Toilet pan

VB Vanity basin

WM Washing machine

EXISTING GROUND FLOOR

EXISTING FIRST FLOOR

EXISTING GARAGE

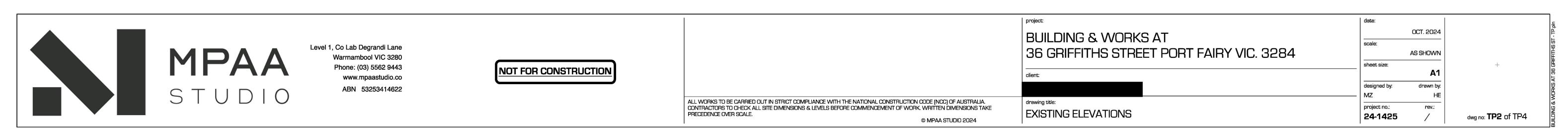
BUILDING AREAS

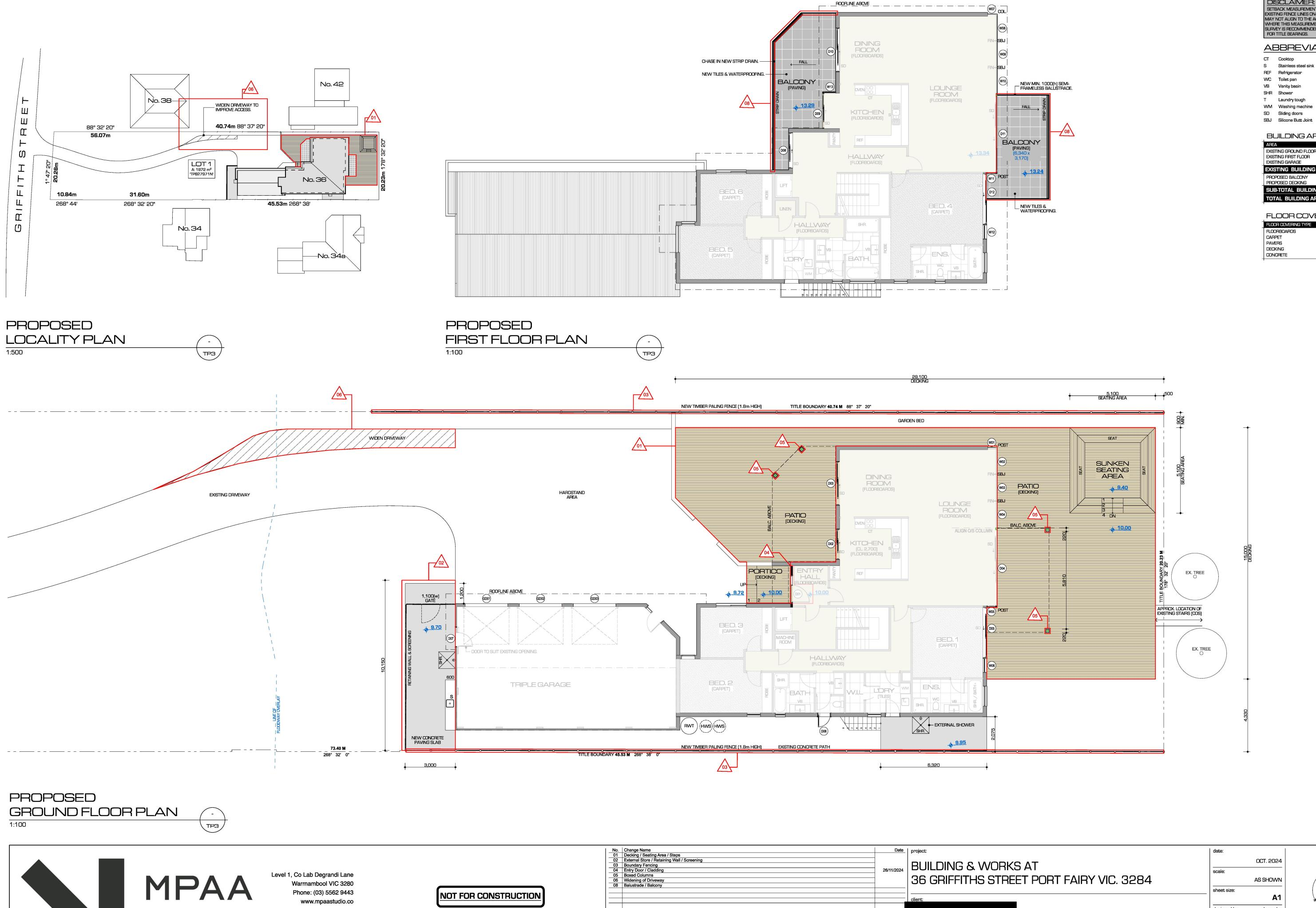
EXISTING BUILDING AREA 537.70 57.86

99.00 10.56

SD Sliding doors SBJ Silicone Butt Joint







ALL WORKS TO BE CARRIED OUT IN STRICT COMPLIANCE WITH THE NATIONAL CONSTRUCTION CODE (NCC) OF AUSTRALIA.

CONTRACTORS TO CHECK ALL SITE DIMENSIONS & LEVELS BEFORE COMMENCEMENT OF WORK. WRITTEN DIMENSIONS TAKE

© MPAA STUDIO 2024

Phone: (03) 5562 9443

STUDIO

www.mpaastudio.co

ABN 53253414622

NOT FOR CONSTRUCTION

DISCLAIMER: SETBACK MEASUREMENTS ARE TAKEN FROM THE EXISTING FENCE LINES ON-SITE. THESE FENCE LINES MAY NOT ALIGN TO THE ACTUAL TITLE BOUNDARIES, WHERE THIS MEASUREMENT IS CRITICAL A LAND SURVEY IS RECOMMENDED. REFER TP827971N' FOR TITLE BEARINGS.

ABBREVIATIONS

BUILDING AREAS

EXISTING GROUND FLOOR EXISTING BUILDING AREA 537.70 57.86 46.50 5.00 93.00 10.01 SUB-TOTAL BUILDING AREA 139.50 15.01 TOTAL BUILDING AREA 677.20 72.87

FLOOR COVERING AREAS

	III 10 AI 1LAO
FLOOR COVERING TYPE	APPROX. SQM.
FLOORBOARDS	239
CARPET	101
PAVERS	47.5
DECKING	230
CONCRETE	46

sheet size:

designed by:

project no.:

24-1425

dwg no: **TP3** of TP4


LOCALITY PLAN / PROPOSED GROUND & FIRST FLOOR PLAN



					Wind	low Schedu	le			
No.	Location	Description	Frame Type	Height (h)	Width (w)	Head (ht)	U-Value	SHGC	Glass	Type Remarks
W01	Lounge Room	Fixed window	Aluminium	2,700	470	2,700	tba	tba	tba	-
W02	Lounge Room	Fixed window	Aluminium	2,700	1,510	2,700	tba	tba	tba	Silicone Butt Joint
W03	Lounge Room	Fixed window	Aluminium	2,700	1,600	2,700	tba	tba	tba	Silicone Butt Joint
W04	Lounge Room	Fixed window	Aluminium	2,700	1,600	2,700	tba	tba	tba	Silicone Butt Joint
W05	Lounge Room	Fixed window	Aluminium	2,700	500	2,700	tba	tba	tba	-
W06	Bedroom 1	Double Hung	Aluminium	2,700	830	2,700	tba	tba	tba	Sashless Double Hung
W07	Lounge Room	Fixed window	Aluminium	2,700	470	2,700	tba	tba	tba	=
W08	Lounge Room	Fixed window	Aluminium	2,700	1,510	2,700	tba	tba	tba	Silicane Butt Joint
W09	Lounge Room	Fixed window	Aluminium	2,700	1,600	2,700	tba	tba	tba	Silicone Butt Joint
W10	Lounge Room	Fixed window	Aluminium	2,700	1,600	2,700	tba	tba	tba	Silicone Butt Joint
W11	Lounge Room	Fixed window	Aluminium	2,700	500	2,700	tba	tba	tba	-
W12	Bedroom 4	Double Hung	Aluminium	2,700	830	2,700	tba	tba	tba	Sashless Double Hung
W13	Kitchen	Fixed window	Aluminium	2,700	700	2,700	tba	tba	tba	_
					Doc	or Schedule				
No.	Location	Description	Frame Type	e Height (h) Width (w	v) U-Value	SHGC	Gla	ss Type	Remarks
D01	Entry	Hinged door	Aluminium	2,700	1,020	tba	100			
D02	Kitchen	Sliding door			.,	uDa	tba	tba		Solid Timber Door w/. 600 (w) Side-Lite.
D03		Silding door	Aluminium	2,700	1,800	tba	tba	tba tba		Solid Timber Door w/. 600 [w] Side-Lite. 2-Panel.
	Dining Room	Sliding door	Aluminium Aluminium	2,700 2,700						
D04	Dining Room Lounge Room	Sliding door		1001	1,800	tba	tba	tba		2-Panel.
D04 D05	-	Sliding door	Aluminium	2,700	1,800 2,600	tba tba	tba tba	tba tba		2-Panel.
	Lounge Room	Sliding door Sliding door	Aluminium Aluminium	2,700	1,800 2,600 4,540	tba tba tba	tba tba tba	tba tba tba		2-Panel. 2-Panel. 3-Panel Stacking.
D05	Lounge Room Bedroom 1	Sliding door Sliding door Sliding door	Aluminium Aluminium Aluminium	2,700 2,700 2,700	1,800 2,600 4,540 3,000	tba tba tba tba	tba tba tba tba	tba tba tba tba		2-Panel. 2-Panel Stacking. 2-Panel.
D05 D06	Lounge Room Bedroom 1 Hallway	Sliding door Sliding door Sliding door Hinged door	Aluminium Aluminium Aluminium Aluminium	2,700 2,700 2,700 2,040	1,800 2,600 4,540 3,000 720	tba tba tba tba tba	tba tba tba tba tba	tba tba tba tba tba		2-Panel. 2-Panel. 3-Panel Stacking. 2-Panel. Fully Glazed Hinged Door.
D05 D06 D07	Lounge Room Bedroom 1 Hallway Garage	Sliding door Sliding door Sliding door Hinged door Hinged door	Aluminium Aluminium Aluminium Aluminium	2,700 2,700 2,700 2,040 2,100	1,800 2,600 4,540 3,000 720 820	tba tba tba tba tba tba tba	tba tba tba tba tba tba tba	tba tba tba tba tba tba tba		2-Panel. 2-Panel. 3-Panel Stacking. 2-Panel. Fully Glazed Hinged Door. Fully Glazed Hinged Door, 350(w) Side-Lite.
D05 D06 D07 D08	Lounge Room Bedroom 1 Hallway Garage Hallway	Sliding door Sliding door Sliding door Hinged door Hinged door Sliding door	Aluminium Aluminium Aluminium Aluminium Aluminium Aluminium	2,700 2,700 2,700 2,040 2,100 2,700	1,800 2,600 4,540 3,000 720 820 2,100	tba tba tba tba tba tba tba tba tba	tba	tba tba tba tba tba tba tba tba tba		2-Panel. 2-Panel. 3-Panel Stacking. 2-Panel. Fully Glazed Hinged Door. Fully Glazed Hinged Door, 350(w) Side-Lite. 2-Panel.
D05 D06 D07 D08 D09	Lounge Room Bedroom 1 Hallway Garage Hallway Kitchen	Sliding door Sliding door Sliding door Hinged door Hinged door Sliding door Sliding door Sliding door	Aluminium Aluminium Aluminium Aluminium Aluminium Aluminium Aluminium	2,700 2,700 2,700 2,040 2,100 2,700 2,700	1,800 2,600 4,540 3,000 720 820 2,100	tba	tba	tba		2-Panel. 2-Panel. 3-Panel Stacking. 2-Panel. Fully Glazed Hinged Door. Fully Glazed Hinged Door, 350(w) Side-Lite. 2-Panel. 2-Panel.
D05 D06 D07 D08 D09 D10	Lounge Room Bedroom 1 Hallway Garage Hallway Kitchen Dining Room	Sliding door Sliding door Sliding door Hinged door Hinged door Sliding door Sliding door Sliding door	Aluminium Aluminium Aluminium Aluminium Aluminium Aluminium Aluminium Aluminium	2,700 2,700 2,700 2,040 2,100 2,700 2,700 2,700	1,800 2,600 4,540 3,000 720 820 2,100 2,100 2,600	tba	tba	tba		2-Panel. 2-Panel. 3-Panel Stacking. 2-Panel. Fully Glazed Hinged Door. Fully Glazed Hinged Door, 350(w) Side-Lite. 2-Panel. 2-Panel.
D05 D06 D07 D08 D09 D10 D11	Lounge Room Bedroom 1 Hallway Garage Hallway Kitchen Dining Room Lounge Room	Sliding door Sliding door Sliding door Hinged door Hinged door Sliding door Sliding door Sliding door Sliding door	Aluminium	2,700 2,700 2,700 2,040 2,100 2,700 2,700 2,700 2,700	1,800 2,600 4,540 3,000 720 820 2,100 2,100 2,600 4,540	tba	tba	tba		2-Panel. 2-Panel. 3-Panel Stacking. 2-Panel. Fully Glazed Hinged Door. Fully Glazed Hinged Door, 350(w) Side-Lite 2-Panel. 2-Panel. 2-Panel. 3-Panel Stacking.

2,700 n/a n/a n/a





dwg no: **TP4** of TP4



2,250

Aluminium 2,250 2,700 n/a n/a n/a

Level 1, Co Lab Degrandi Lane Warrnambool VIC 3280 Phone: (03) 5562 9443 www.mpaastudio.co ABN 53253414622

Flush Mount Sectional Garage Door.

Flush Mount Sectional Garage Door.

NOT FOR CONSTRUCTION

No. Change Name 01 Decking / Seating Area / Steps 02 External Store / Retaining Wall / Screening 03 Boundary Fencing 04 Entry Door / Cladding 05 Boxed Columns 07 Cladding to Parapets	Date 26/11/2024	BUILDING & WORKS AT 36 GRIFFITHS STREET PORT FAIRY VIC. 3284	scale:	OCT. 2024 AS SHOWN	
08 Balustrade / Balcony		client:	sheet size: designed by:	A1	
LL WORKS TO BE CARRIED OUT IN STRICT COMPLIANCE WITH THE NATIONAL CONSTRUCTION CODE (NCC) OF AUSTRALIA. ONTRACTORS TO CHECK ALL SITE DIMENSIONS & LEVELS BEFORE COMMENCEMENT OF WORK. WRITTEN DIMENSIONS TA RECEDENCE OVER SCALE.		drawing title: PROPOSED ELEVATIONS / RENDERS / W&D SCHEDULE	MZ project no.: 24-1425	HE rev.:	